

THE MINI RANGE. FIVE PERSONALITIES, THE SAME MINI SPIRIT.



WELCOME TO MINI.

When you go for a MINI, you go for choice: Is yours going to be a MINI 3-door or 5-door Hatch, a slick MINI Convertible, a new MINI Clubman or an adventurous MINI Countryman? Which engine will you choose between One, Cooper and Cooper S? Which style will you select: Classic, Sport or Exclusive?

You can now define the specs of your MINI in 5 easy steps. For more information, please see pages 6-7.

Have a look around, and take all the time you need. There's so much going on with MINI – the first time you get behind the wheel there's so much to discover; engines, styles, wheels and upholsteries, paints, technology and comfort packages as well as additional standard and optional equipment. The list goes on and on, so you can really make your MINI truly yours; which is why we've put together a selection of highlights to help you personalise your MINI.

The range may be broad, but the unmistakable design and iconic go-kart feeling are the hallmarks of MINI.

CONTENTS.

- 04 Who we are
- 06 Five steps to your MINI
- 08 Pick your model
- 14 Choose your performance
- 16 Select your style
- 20 Add some packs
- 26 Personalise
- 28 The MINI 3-door and 5-door Hatch
- 34 The MINI 60 Years Edition
- 36 The MINI Convertible
- 40 The new MINI Clubman
- 46 The MINI Countryman
- 52 The MINI Countryman Plug-in Hybrid
- 54 The new MINI Electric
- 56 John Cooper Works
- 60 Safety runs in the family
- 62 Genuine MINI Accessories and MINI Yours Customised
- 64 Technical data

WHO WE ARE.

While you've probably heard of MINI already, what you might not know is that we're much more than the little British car with a big personality. We've changed over the years.

2019 marks the 60th anniversary of MINI. Following its groundbreaking launch in 1959, MINI established itself as the definitive go to small car. For 60 years, the MINI has made the revolutionary routine: it has broken all the old rules and set new standards. Its unmistakable design and iconic gokart feeling are practically the only traditions it won't break with. For 2019, the brand is once again taking a leap forward with the introduction of the MINI Electric, set for worldwide market launch in March 2020.

MINI has grown from one car, to five. Each with its own personality, all bound by the same MINI spirit of re-invention. Our models include the MINI 3-door and 5-door Hatch, the MINI Convertible, the new MINI Clubman and the MINI Countryman.

The MINI Hatch, available with both 3 doors and 5 doors, is an urban car which sticks out from the crowd, whilst the MINI Convertible is a free spirit, for those who enjoy driving with the top down, taking spontaneous shortcuts, exploring the city and its vibrant outer edges. The new MINI Clubman knows the value of first impressions – it's stylish and superbly crafted, yet very practical; and the MINI Countryman is an adventurer – a versatile car with off-road capabilities, ideal for longer journeys. It has loads of space inside so you can take your family with you as well as plenty of luggage. For more information about the different models please see pages 8-13 and pages 28-51.

Each car is also available in different variants*: One, Cooper, Cooper D and Cooper S. Each variant has a different engine and its own feel behind the wheel. But whichever model you choose, they all have one thing in common: the

* Some variants are not available on all cars, for more information please check the technical data section (pages 64-68) or contact your MINI Retailer.
** Sport and Exclusive styles are not available on One variants. power and efficiency of MINI TwinPower Turbo technology. For more information about engines and performance please see page 14.

Each variant is also available in three different styles**: Classic, Sport and Exclusive. MINI Classic models have an extensive list of standard specifications, whilst MINI Sport models are distinctly sporty and come with John Cooper Works interior and exterior equipment. MINI Exclusive models have a more refined style and include some exclusive MINI Yours interior and exterior features. For more information about the styles please see pages 16-19.

The MINI John Cooper Works is also back: Offered with MINI 3-door Hatch, MINI Convertible, MINI Clubman and MINI Countryman, John Cooper Works models are available as stand-alone offering only – which means they come with their own engine and style. John Cooper Works has always been in a league of its own. Though MINI through and through, it boasts a cult following that is proud of this distinction. Powerful, precise and clearly above the rest, it's the go-kart feeling taken to the extreme; driving even closer to the grit and the grease. For more information about the John Cooper Works models please see pages 56-59.

Innovation has always been at the heart of what we do and electrifying driving is the natural next step. Thanks to the MINI Countryman Plug-in Hybrid and the new MINI Electric, you can get the iconic character of MINI with all the benefits of electric driving. For further details about these models please see pages 52-55. When Sir Alec Issigonis sketched his initial idea for the Mini on a tablecloth in 1956, his innovative compact design was the perfect response to some of the biggest automotive questions of his era. Almost everything about it was unconventional: he increased the track width as far as he could, mounted the engine transversely, and positioned the instrument cluster centrally for both left and right-hand drive. This ensured maximum space inside the car. The concept was unprecedented

- and his revolutionary Mini soon became an icon.



Ste Park

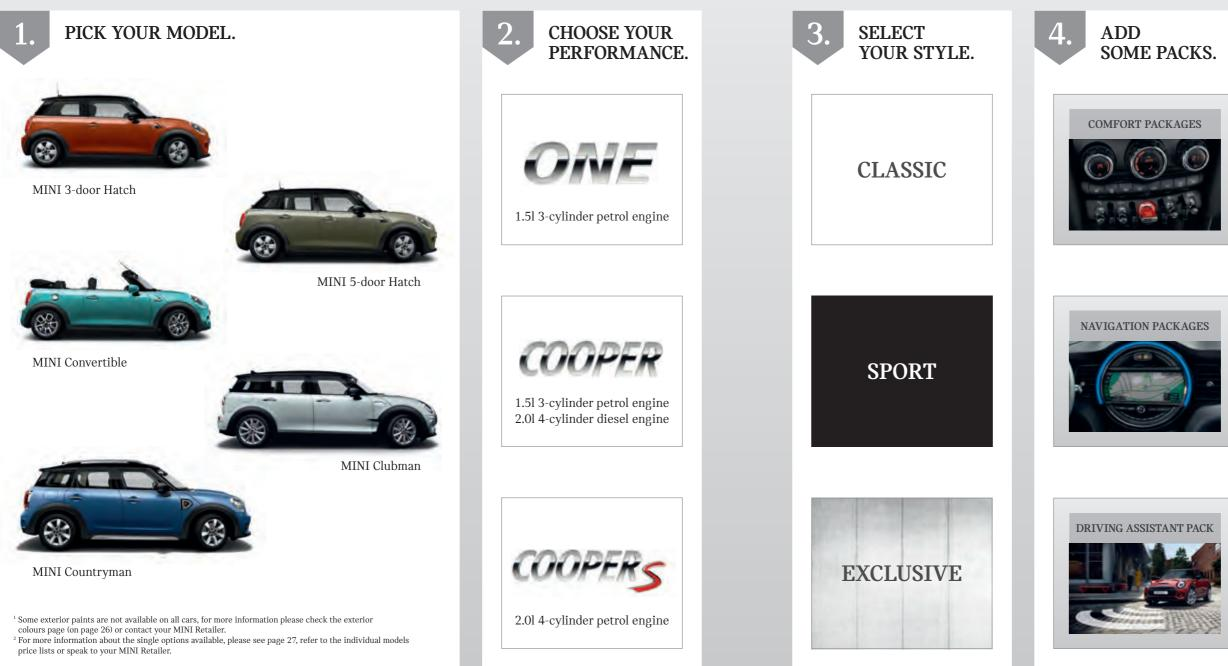
mille



Motorsport legend John Cooper saw star racing potential in the original Mini – so he created a model for the track. Braking, inducing oversteer and then drifting around corners became effortless for rally drivers, thanks to its light weight and short overhangs. Racing around tight bends at high speed, now synonymous with the legendary MINI go-kart feeling, laid the foundation for a succession of spectacular wins at the Monte Carlo rally. Here, the Mini proved that agile handling beats sheer power, every time. To honour Cooper's vision, the thoroughbreds of the MINI range bear the name John Cooper Works.

The compact design of Sir Alec Issigonis and racing pedigree of John Cooper have defined the Mini from the very beginning and remain hallmarks of every iteration to this day. Their legacy of innovation lives on in the latest MINI – and the cutting-edge technology within.

FIVE STEPS TO YOUR MINI.





PERSONALISE.

Exterior colours¹:




Contrast roof and mirror caps colours:




Single options²:

- MINI Head-up Display
- Harman Kardon Hi-Fi System
- Comfort Access System
- Panoramic electric glass sunroof
- Automatic gearbox





The MINI 3-door Hatch is a true trailblazer. Committed to standing out from the crowd, it's expressive and self-assured – the choice for unconventional types. The MINI Hatch is made to enjoy urban life to the full. Compact on the outside, with short overhangs, it has a small turning circle which is handy for nimble manoeuvring in the concrete jungle, and offers room for four people.



The MINI 5-door Hatch is 16 centimetres longer than the 3-door and has two extra doors which open up unexpected opportunities: five seats, noticeably more legroom in the back and 30% more luggage space. Ideal for the city, the sporty go-kart feeling makes it fun to drive around tight corners and helps you make your own way through narrow lanes and heavy traffic.



The MINI Convertible is a free spirit. With four seats and a fully electric soft-top, it's perfect for an open-air drive with your friends. Life with the top down is always animated, exciting and fresh. Prepare to live a life packed with impulse and unbridled energy – it's a non-stop thrill behind the wheel for those who know there's always something else to feel.



The new MINI Clubman, sophisticated and quintessentially urban, is artfully constructed with practicality in mind. Being 4.25 metres long, it's a step up in size and in functionality, with a roomy interior superbly crafted from top-quality materials. It is mature and worldly in its outlook, a connoisseur of understated style and robust craftsmanship. And with its six doors – including split rear doors – and seating for five, it's perfect for long and short trips.



The MINI Countryman is an adventurer. Equipped with a go-anywhere attitude, it transforms from undercover urbanite to intrepid explorer in an instant. Just under 4.3 metres long, it is a versatile Sport Activity Vehicle which is also optionally available with ALL4 all-wheel-drive. Offering ample room for five people, luggage and all those memories you pick up on the way, the MINI Countryman is ideal for an active lifestyle with your family.

2.

CHOOSE YOUR PERFORMANCE.



Only available on MINI 3-door and 5-door Hatch in Classic style, the One has a 1.5l 3-cylinder petrol engine which delivers 102 hp/75 kW and features MINI TwinPower Turbo technology. The go-kart feeling starts here.



Available on all MINI models, the Cooper has a 1.5l 3-cylinder petrol engine (136 hp/100 kW) which offers a handy blend of power and fuel economy. Only available on MINI Clubman and MINI Countryman, the Cooper D is ideal if you prefer high-torque, efficient diesel engines. It generates an incredibly satisfying output of 150 hp/110 kW - served up by a 2.0l MINI TwinPower Turbo 4-cylinder diesel engine.



Available on all MINI models, the Cooper S packs the biggest punch. Under the bonnet it boasts a 2.01 MINI TwinPower Turbo 4-cylinder petrol engine that delivers all the power you need, generating 192 hp/141 kW. The MINI Countryman Plug-in Hybrid features a clever combination: a 3-cylinder petrol engine (136 hp/100 kW) at the front with a 95-hp/70-kW e-motor at the rear axle. MINI CONVERTIBIE






SELECT YOUR STYLE.

















Model shown: The new MINI Clubman Cooper Classic. The exterior image shown features optional alloy wheels and no cost roof and mirror caps in black. The interior image shown features optional upholstery, interior surface and Comfort Pack.

The Classic style comes with an extensive list of standard specifications, such as:

EXTERIOR:

- 15" steel wheels on One variants
- 15" or 16" alloy wheels on Cooper variants
- 16" or 17" alloy wheels on Cooper S variants

INTERIOR:

- Standard seats in cloth on One and Cooper variants and on MINI Countryman Plug-in Hybrid
- Sport seats in cloth on Cooper S variants
- Standard steering wheel on MINI Hatch One variants and MINI Hatch and Convertible Cooper variants
- Sport leather steering wheel on all models except
 MINI Hatch One variants and MINI Hatch and Convertible
 Cooper variants





The Sport style is distinctly sporty. It includes some exclusive John Cooper Works interior and exterior equipment such as:

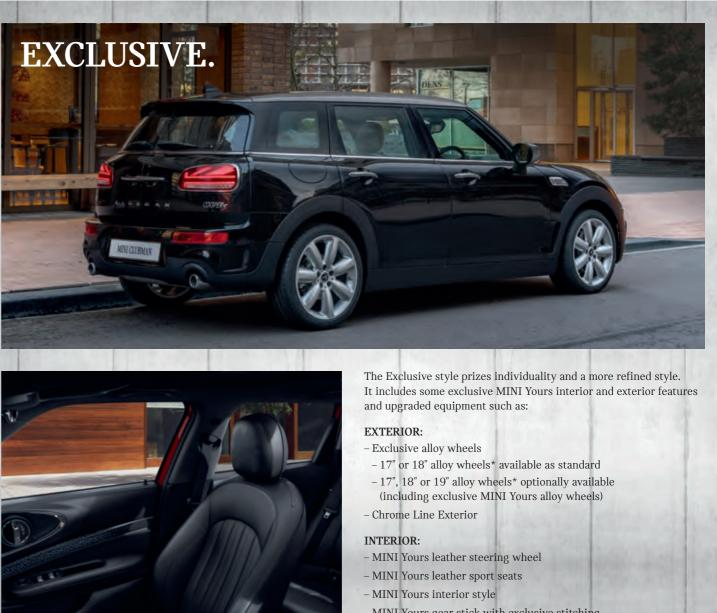
EXTERIOR:

- Upgraded John Cooper Works alloy wheels
- 17" or 18" alloy wheels¹ available as standard
- 18" or 19" alloy wheels¹ optionally available
- John Cooper Works aerodynamic kit
- John Cooper Works spoiler²

INTERIOR:

- John Cooper Works sport seats
- John Cooper Works sport leather steering wheel
- John Cooper Works door sill finishers
- Anthracite headlining
- Cruise control with brake function
- Performance Control³
- Rear Park Distance Control (MINI Clubman models only)
- ADDITIONAL NO COST OPTIONS4:
- Sport Suspension
- Not available on One variants.

¹ Availability of alloy wheels depends on the model selected, for more information please see the 'Style Options' pages of the models you are interested in. ² John Cooper Works spoiler not available on MINI Convertible models. ³ Already standard on Cooper S variants. ⁴ No cost options must be ordered explicitly. Model shown: The new MINI Clubman Cooper S Sport. The exterior image shown features optional exterior paint and no cost roof and mirror caps in black. The interior image shown features optional interior surface, Comfort Pack and Steptronic sport transmission.




* Availability of alloy wheels depends on the model selected, for more information please see the 'Style Options' pages of the models you are interested in. Model shown: The new MINI Clubman Cooper S Exclusive. The exterior image shown features optional exterior paint and upholstery. The interior image shown features optional Comfort Pack and Harman Kardon Hi-Fi System.

- MINI Yours gear stick with exclusive stitching
- Chrome Line Interior
- Cruise control with brake function
- Not available on One variants.





DRIVING ASSISTANT PACK



COMFORT PACKAGES



NAVIGATION PACKAGES

DRIVING ASSISTANT PACK.

The optional Driving Assistant Pack is a camera-based driver assistance system that increases safety on the road for you and others around you. It recognises and reports speed limits and no-overtaking zones.

When travelling at speeds between 10 and 60 km/h, pedestrian warning and approach control warning, both with light city braking function, warn drivers and automatically brake if a potential collision is detected.

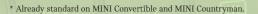
At higher speeds, approach control warning also registers potential collisions with vehicles ahead and preconditions the brakes for faster brake responses and shorter stopping distances. If an accident cannot be avoided, the braking functions help to reduce the impact speed.



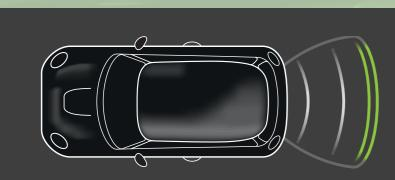
COMFORT PACK.

The Comfort Pack adds more comfort to your MINI with the following features:

- Seat heating for driver and front passenger
- Automatic air conditioning
- Rear Park Distance Control*
- Passenger seat height adjustment
- Storage compartment pack
- Floor mats in velour
- Front centre armrest







Rear Park Distance Control: acoustic and optical distance warning of obstacles to the rear of the car (sensors in rear bumper)



COMFORT PLUS PACK.

Add even more comfort to your MINI with the Comfort Plus Pack. It comprises all the equipment of the Comfort Pack:

- Seat heating for driver and front passenger
- Automatic air conditioning
- Passenger seat height adjustment
- Storage compartment pack
- Floor mats in velour
- Front centre armrest

It also includes the following features:

- Rear view camera
- Auto-dimming exterior mirrors and interior rear view mirror
- Folding exterior mirrors
- Park Distance Control, front and rear
- Parking Assistant

(helping you find a suitable parking space and makes parallel parking easy, you just have to brake and accelerate as required)





NAVIGATION PACK.

The Navigation Pack is standard on MINI Clubman and MINI Countryman, and optionally available on MINI Hatch and MINI Convertible. It includes the following features:

- MINI Navigation system with 6.5" display
- MINI Connected*

(vehicle status and destination, frequently visited places, MINI Find Mate, calendar integration, share arrival time, "time to go" notifications, MINI Connected ready-apps)

- Apple CarPlay
- Visual Boost Radio

On MINI Clubman and MINI Countryman, it also comprises additional equipment:

- Real Time Traffic Information (RTTI) (providing the latest traffic updates so you can spot and bypass sudden bottlenecks)
- ConnectedDrive Services (including Online Search and Weather Information)
- Remote Services (vehicle search, import destination from smartphone to Navigation system, lock or unlock the doors remotely)

Not available with the Navigation Plus Pack.

* Subject to phone compatibility, please check mini.ie



NAVIGATION PLUS PACK. To be even more connected to the world, upgrade your MINI with the optional Navigation Plus Pack, available on all MINI models. It's packed with exclusive connectivity features such as Online Search, Concierge Service, Real Time Traffic Information and more. AT LINE OF LAND - MINI Navigation system with 8.8" touch display Online Search, as part of ConnectedDrive Services - Real Time Traffic Information (RTTI) (providing the latest traffic updates so you can spot and bypass sudden bottlenecks) - Enhanced bluetooth with wireless charging - ConnectedDrive Services (including Online Search and Weather Information) - Concierge Service (24/7 availability, cost-free calling through pre-installed SIM-Card, search for points of interest, transmit address into Navigation system, ask about flight information, check opening times of cultural facilities, book hotel rooms) - Remote Services (vehicle search, import destination from smartphone to Navigation system, lock or unlock the doors remotely) - MINI Connected* Real Time Traffic Information (RTTI) (vehicle status and destination, frequently visited places, MINI Find Mate, calendar integration, share arrival time, "time to go" notifications, MINI Connected ready-apps) - MINI Connected XL App* with additional features including Amazon Alexa* - Apple CarPlay - Front centre armrest Not available with the Navigation Pack. * Subject to phone compatibility, please check mini.ie **Concierge Service** Amazon account required. Initial subscription free of charge for 3 years.

Contents:



EXTERIOR COLOURS.

All models:

White Silver ^{*,1,3}	Melting Silver*	Moonwalk Grey*	Thunder Grey ^{*,4}	Emerald Grey ^{*,1}
Midnight Black ^{*,5}	British Racing Green IV*	Chili Red	MINI Yours Enigmatic (special paint)	Black*
MINI Hatch models:		Additional colours for	MINI Convertible mode	els:
		Caribbean Aqua [*]	Solaris Orange [*]	
MINI Clubman models:		Additional colours for	MINI Countryman mod	els:
		Light White ² (standard paint)	Chestnut ⁷ (no cost paint)	Island Blue*
orks models:	Contrast roof and mir	ror caps colours:		
	Aspen White ²	Jet Black⁵	Silver ^{*,8}	Chili Red ⁹
	Midnight Black ^{*,5} MINI Hatch models:	Midnight Black ^{*5} British Racing Green IV* MINI Hatch models: MINI Clubman models: orks models: Contrast roof and mir	Midnight Black*5 British Racing Green IV* Chili Red MINI Hatch models: Additional colours for Caribbean Aqua* MINI Clubman models: Additional colours for Light White ² (standard paint)	Midnight Black** British Racing Green IV* Chili Red MINI Yours Enigmatic (special paint) MINI Hatch models: Additional colours for MINI Convertible mode Caribbean Aqua* Solaris Orange* MINI Clubman models: Additional colours for MINI Countryman mode Light White² Chestnut* orks models: Contrast roof and mirror caps colours:


* Metallic. ¹ Not available on MINI Countryman models. ² Pepper White and Light White are not available with roof and mirror caps in Aspen White. ³ White Silver is not available with roof in body colour. ⁴ Thunder Grey is only available on Cooper S variants (including Cooper S ALL4 and Cooper S E ALL4 PHEV) and John Cooper Works models. ⁵ Midnight Black is not available with roof and mirror caps in Jet Black. ⁶ Indian Summer Red is not available with the John Cooper Works 306hp model. ⁷ Chestnut is not available with the Sport style and the John Cooper Works 306hp model. ⁸ Roof and mirror caps in silver are only available on models with the Exclusive style. ⁹ Roof and mirror caps in Chili Red are only available on John Cooper Works models.

SINGLE OPTIONS.



MINI Head-up Display





For more information about the single options available, please refer to the individual models price lists or speak to your MINI Retailer. ¹LED headlights and rear lights are standard on John Cooper Works models, on the new MINI Clubman models and on the new MINI Electric. ²Union Jack design not available on MINI Countryman models. ³Availability of transmission depends on the model selected, for more information please refer to the individual models price lists or speak to your MINI Retailer.











The true original and the one that started it all. The MINI Hatch is striking and showcases its legendary DNA more proudly than ever. Distinctively modern, it comes equipped with an extensive list of standard features. Compact on the outside, with short overhangs, plus loads of space inside - it's as fun to drive today as it was back in 1959. On winding country roads it handles like a go-kart. It also has a small turning circle, which is handy for nimble manoeuvring in the concrete jungle. The MINI Hatch is made to enjoy urban life to the full.

STANDARD EQUIPMENT HIGHLIGHTS.

EXTERIOR:

- Rain sensor and automatic
- headlight activation
- Mirror caps in body colour

INTERIOR / FUNCTIONAL EQUIPMENT:


- 6.5" screen
- DAB digital tuner
- Intelligent emergency calling (E-call)
- Interior lights pack





6.5" screen, bluetooth hands free function with USB audio and LED mood lighting





Mirror caps in body colour



- Multi-function controls for steering wheel - Bluetooth hands free function with USB audio

- MINI Excitement Pack (including MINI logo projection, illuminated door handles and LED mood lighting)





Same handling – more handles. It's the icon you love with double the doors. Two extra doors open up untold opportunities, and you still get all of the iconic MINI go-kart feeling thanks to a low centre of gravity, wide-track and sporty chassis.

Five seats, noticeably more legroom in the back and 30% more luggage space (278 litres) – the benefits of the MINI 5-door Hatch speak for themselves. It's highly customisable, agile and a great everyday car with all the striking MINI design features.

Model shown: MINI 5-door Hatch Cooper S Sport with optional Emerald Grey exterior paint, Piano Black Exterior, black bonnet stripes, roof and mirror caps in black, 18" John Cooper Works Cup Spoke alloy wheels in two-tone and LED headlights and rear lights.

MINI 5-DOOR HATCH

STYLE OPTIONS. THE MINI 3-DOOR AND 5-DOOR HATCH.



ALLOY WHEELS. STANDARD.



17" John Cooper Works Track Spoke alloy wheels in black



Cup Spoke alloy wheels in two-tone

SEATS AND UPHOLSTERIES.



COOPER S Sport seats with Double Stripe cloth upholstery in Carbon Black1

Sport seats with Sport seats cloth/leatherette with Leatherette upholstery in Black upholstery in Pearl/Light Grey2 Carbon Black²

OPTIONAL.

SPORT.



OPTIONAL.

18" John Cooper Works

SEATS AND UPHOLSTERIES. STANDARD. OPTIONAL.

John Cooper Works sport seats with Dinamica / cloth upholstery in Carbon Black1

John Cooper Works sport seats with Dinamica / leather upholstery in Carbon Black² upholstery in Carbon Black

Sport seats with Cross Punch leather*



INTERIOR SURFACES. STANDARD.



ONE Black Grain interior surface



Hazy Grey interior surface



COOPER S Black Chequered interior surface

OPTIONAL.



Piano Black interior surface

INTERIOR SURFACES. STANDARD.



COOPER Hazy Grey interior surface



COOPER S Black Chequered interior surface

OPTIONAL.



Piano Black interior surface



In celebration of the 60th anniversary of the iconic Mini this year, an exclusive special edition is available. Offered as a 3-door Hatch with Cooper S engine in automatic transmission only and limited to 500 units, the MINI 60 Years Edition comes with impeccable standard specification including exciting exterior and interior equipment, additional packages as well as Genuine MINI Accessories. Unique 60 Years features include bonnet stripes, side scuttle badging, MINI Yours Leather Lounge upholstery in Dark Cacao, logo projection, interior surface, steering wheel and door entry strips. Additionally, the MINI 60 Years Edition is painted in the new British Racing Green IV exterior colour.

STANDARD EQUIPMENT HIGHLIGHTS.

EXTERIOR:

- British Racing Green IV exterior paint
- 17" 60 Years Spoke in two-tone with
- run-flat tyres
- 60 Years bonnet stripes
- 60 Years side scuttle badging
- 60 Years logo projection
- Roof and mirror caps in black

INTERIOR:

- MINI Yours Leather Lounge in Dark Cacao

 - 60 Years interior surface
- 60 Years sport leather steering wheel
- 60 Years door entry strips
 - Anthracite headlining
- Comfort Access System
- Piano Black Exterior
- Darkened rear glass





MINI Yours Leather Lounge in Dark Cacao with contrasting seat stitching and piping mirroring the new paintwork



PACKAGES:

- Comfort Plus Pack
- Navigation Plus Pack

ACCESSORIES:

- Additional LED spotlights (black)
- JCW fuel cap and door handles (left and right) in Piano Black





Sky above, road ahead - experience the legendary go-kart feeling in the slick MINI Convertible and leave your troubles behind you. Driving with the top down has never felt so good. The MINI Convertible has four seats, and when the top is closed, the luggage compartment has a generous capacity of 215 litres.

It takes just 18 seconds for the high-quality, electrically operated soft-top to fully open or close - even when travelling at speeds of up to 31 km/h. The steep front windscreen offers a clear view of the sky above. When the roof is closed, the multiple layers in the soft-top provide a high level of sound insulation.

STANDARD EQUIPMENT HIGHLIGHTS.

EXTERIOR:

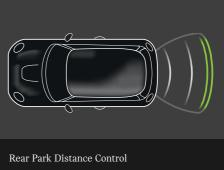
- Soft-top with integrated sunroof function
- Fully electric soft-top operation
- Rain sensor and automatic
- headlight activation

– DAB digital tuner

– 6.5" screen

- Intelligent emergency calling (E-call)
- Rear Park Distance Control





Fully electric soft-top with integrated sunroof function and optional Convertible Pack





MINI logo projection as part of the MINI Excitement Pack



INTERIOR / FUNCTIONAL EQUIPMENT:

- Multi-function controls for steering wheel - Bluetooth hands free function with USB audio
- Interior lights pack – MINI Excitement Pack (including MINI logo projection, illuminated door handles and LED mood lighting)



with USB audio and LED mood lighting



STYLE OPTIONS. THE MINI CONVERTIBLE.







ALLOY WHEELS.

OPTIONAL.

18" John Cooper Works

Cup Spoke alloy wheels

in two-tone

STANDARD.

17" John Cooper Works

Track Spoke alloy wheels

in black

SEATS AND UPHOLSTERIES. OPTIONAL. STANDARD.





John Cooper Works sport seats with Dinamica / cloth upholstery in Carbon Black1

John Cooper Works sport seats with Dinamica / leather upholstery in Carbon Black² upholstery in Carbon Black

Sport seats with Cross Punch leather*





INTERIOR SURFACES. STANDARD.

COOPER Hazy Grey interior surface



COOPER S Black Chequered interior surface

OPTIONAL.



Piano Black interior surface

INTERIOR SURFACES. STANDARD.



COOPER Hazy Grey interior surface



COOPER S Black Chequered interior surface

OPTIONAL.




Piano Black interior surface



The new MINI Clubman is the most charming and sophisticated MINI we've ever made. It's a step up in size - and in functionality. We've designed a roomy interior crafted from top-quality materials and packed full of the latest innovations. And with its six doors - including split rear doors and seating for five, it's the perfect saloon for long and short trips. The new MINI Clubman includes an extremely high level of standard equipment such as LED headlights, rear lights and fog lights.

STANDARD EQUIPMENT HIGHLIGHTS.


- LED headlights, rear lights and fog lights
- Navigation Pack, including:
- MINI Navigation system with 6.5" display - Real Time Traffic Information (RTTI)
- Apple CarPlay
- Remote Services
- ConnectedDrive Services (including
- Online Search and Weather Information)






- DAB digital tuner

- Interior lights pack






MINI Navigation system with 6.5" display, included in the Navigation Pack









- Multi-function controls for steering wheel

- MINI Excitement Pack (including MINI logo projection, illuminated door handles and LED





STYLE OPTIONS. THE NEW MINI CLUBMAN.







ALLOY WHEELS. STANDARD. OPTIONAL.



18" John Cooper Works Grip Spoke alloy wheels in silver



19" John Cooper Works Circuit Spoke alloy wheels (only with Sport Suspension)

SEATS AND UPHOLSTERIES. OPTIONAL. STANDARD.





John Cooper Works sport seats with Dinamica / cloth upholstery in Carbon Black1

John Cooper Works sport seats with Dinamica / leather upholstery in Carbon Black² upholstery in Carbon Black

Sport seats with Cross Punch leather*



INTERIOR SURFACES. STANDARD.

COOPER / D Hazy Grey interior surface



COOPER S Grey Chequered interior surface

OPTIONAL.



Piano Black interior surface

INTERIOR SURFACES. STANDARD.



COOPER / D Hazy Grey interior surface



COOPER S Grey Chequered interior surface

OPTIONAL.



Piano Black interior surface



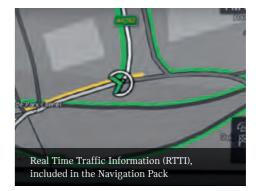
The MINI Countryman is a versatile, five-seater Sport Activity Vehicle that's more comfortable than ever. As big as it feels on the inside, the Countryman is still a MINI through and through. Gliding through the city, coasting through the mountains - it's all effortless. It's just under 4.3 metres long, which means it has some serious luggage capacity in addition to ample legroom. The MINI Countryman also comes equipped with standard features you might expect to be optional. With powerful engines and optional ALL4 all-wheel-drive, it tackles even the trickiest terrain with ease. So what are you waiting for? The world won't explore itself.

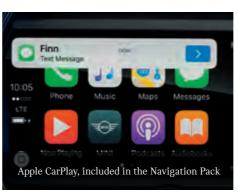
STANDARD EQUIPMENT HIGHLIGHTS.

- Navigation Pack, including:
- MINI Navigation system with 6.5" display
- Real Time Traffic Information (RTTI)
- Apple CarPlay
- Remote Services
- ConnectedDrive Services (including
- Online Search and Weather Information)
- Intelligent emergency calling (E-call)



- White indicators
- Multi-function controls for steering wheel
- DAB digital tuner
- Rear Park Distance Control
- Interior lights pack





MINI Navigation system with 6.5" display,

included in the Navigation Pack



- Rain sensor and automatic headlight activation

– MINI Excitement Pack (including MINI logo projection, illuminated door handles and LED mood lighting)





ADVENTURE IS WAITING.

The best views are at the top, and ALL4 gets you there. The optional intelligent all-wheel-drive system¹ provides optimal traction and maximum stability when you need it, down dirt tracks, cobbled streets or even across the snowy plains. Now you can really run wild.

Model shown: MINI Countryman Cooper S Sport with optional Chili Red exterior paint, roof and mirror caps in black and LED headlights with cornering lights.

INI COUNTRYMA



THE ONLY THING THAT SHOULD STOP YOU IS THE VIEW.

In the MINI Countryman, the only thing that's going to stop you is the view. Luckily there's a cushioned picnic bench available as part of the optional MINI Activity Pack² for moments just like these. Just pull it out from beneath the loading shelf and soak up the sunset. The loading shelf, fastening straps and lashing eyes in the storage compartment pack (available as part of the optional Comfort Pack or Comfort Plus Pack) keep luggage in place and ensure optimal weight distribution. The storage compartment pack also comes with extra LED lights and a 12-volt socket – perfect for powering a cool box.

¹ The ALL4 all-wheel-drive is an intelligent torque vectoring system that maximises traction on virtually any surface. Its electrohydraulic multi-disc clutch is linked to Dynamic Stability Control and smoothly varies the amount of drive torque distributed from the MINI TwinPower Turbo engine to the front and rear axles according to the driving situation.
² The MINI Activity Pack includes a larger-capacity Fuel Tank, automatic operation of tailgate, a luggage compartment separating net, rear seat adjustment and a picnic bench.

STYLE OPTIONS. THE MINI COUNTRYMAN.







ALLOY WHEELS. STANDARD. OPTIONAL.



18" John Cooper Works Grip Spoke alloy wheels in silver



19" John Cooper Works Circuit Spoke alloy wheels

SEATS AND UPHOLSTERIES. OPTIONAL. STANDARD.

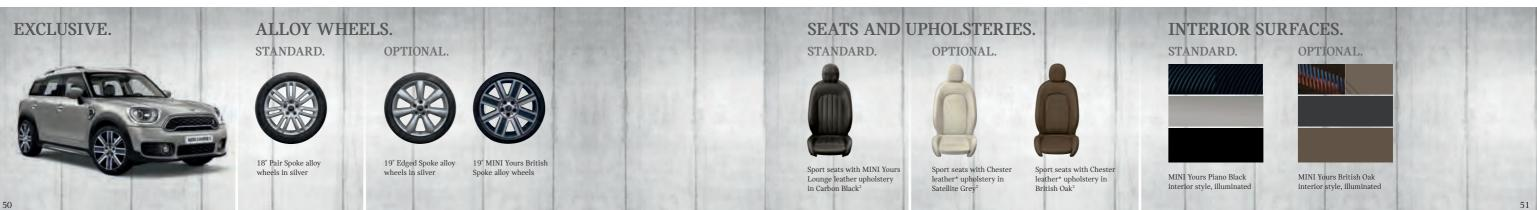






John Cooper Works sport seats with Dinamica / cloth upholstery in Carbon Black1 John Cooper Works sport seats with Dinamica / leather Punch leather* upholstery upholstery in Carbon Black² in Carbon Black²

Sport seats with Cross



INTERIOR SURFACES.

OPTIONAL.




Piano Black interior surface

INTERIOR SURFACES. STANDARD.



John Cooper Works Piano Black interior surface OPTIONAL.



Piano Black interior surface

THE MINI COUNTRYMAN PLUG-IN HYBRID.

MINI ELECTRIC

Model shown: MINI Countryman Plug-in Hybrid Classic with optional Melting Silver exterior paint, roof and mirror caps in black, 18" Pin Spoke alloy wheels in black and LED headlights with cornering lights.

The MINI Countryman Plug-in Hybrid combines an electric motor and battery with a conventional petrol engine to offer drivers the best of both worlds with a total output of 224 hp/ 165 kW enabling thrilling acceleration from 0 to 100 km/h in 6.8 seconds. The e-motor backs up the petrol engine via the boost function and enables electric all-wheel-drive. The central display 1 shows the power distribution between the two engines. A combi display 2 replaces the rev counter, and shows the available power. The battery can be charged both during the journey and externally using the supplied cable 3.

STANDARD EQUIPMENT HIGHLIGHTS.

(in addition to MINI Countryman Cooper S standard equipment)

- Automatic transmission
- High voltage battery and electric motor
- AC charging (charging flap on front left lower A-panel) – AC home charging cable

PLUG-IN HYBRID

- Central display (showing engine power distribution) and combi display (showing available power)
- ALL4 Electric (rear axle powered by electric motor and front axle powered by combustion engine)

- Chargeable battery during driving
- eDrive button (change the powertrain preference to AUTO eDRIVE, MAX eDRIVE or SAVE BATTERY)
- driving mode settings: Sport, Mid, Green; allows adaption to different driving situations and ensures a high driving efficiency and the best electric range)
- Preconditioning (remotely heat or cool the vehicle prior to departure through the MINI Connected app)

The MINI Countryman Plug-in Hybrid is available in Classic, Sport or Exclusive style, for more information about the equipment available with each style please see pages 50-51.

PERFORMANCE: Petrol engine	Electric motor		Combined
- Max. output: 136 hp / 100 - Max. torque: 220 Nm	1	1	
BATTERY:	Max. torque. 1		– 0–100 km/h: 6
- Battery type: Lithium-Ion			
- Gross battery content (high	h voltage): 10 kWh	– Battery c	apacity (high vol
 RANGE AND CONSUMPTIO WLTP All Electric Range: 4 WLTP Equivalent All Elect 46.7 - 49.9 km Fuel consumption (weighte 2.0 - 1.8 l/100 km CHARGING²: 	41.8 – 45,1 km ric Range:	combined	energy consumpti d): 15.7 – 15.0 kW sions (weighted):
Home charging (AC)			
With occasional home char	ge cable (3 pin plug)	2.	3 kW
With Wallbox		3.	7 kW
Public charging (AC)			
With AC public charging		3.	7 kW

¹ Figures are for comparison purposes and may not reflect real life driving results which depend on a number of factors including the starting charge of the battery, accessories fitted (post registration), variations in weather, driving styles and vehicle load. They were obtained using a combination of battery power and fuel. The MINI Countryman Plug-in Hybrid is a plug-in hybrid vehicle requiring mains electricity for charging. All figures were determined according to a new test (WLTP). The CO2 figures were translated back to the outgoing test (NEDC) and will be used to calculate vehicle tax on first registration. Only compare fuel consumption, CO2 and electric range figures with other cars tested to the same technical procedure. ² Charging time corresponds to an 80% charge. ³ A 100% charge is achieved in 5.0 hours. ⁴ A 100% charge is achieved in 3.2 hours.

- MINI Driving Modes (centre toggle switch to control

ıt: 224 hp / 165 kW e: 385 Nm 6.8 seconds

ltage): 34 Ah

tion (weighted Wh/100 km : 45 – 43 g/km

3.8 hours³ 2.4 hours⁴ 2.4 hours⁴









Model shown: The new MINI Electric with Energetic Yellow mirror caps and front grille blade, black roof and 17" MINI Electric Corona Spoke alloy wheels in two-tone.

An icon reimagined - the first fully electric MINI is here as MINI celebrates its 60th anniversary. Innovation has always been at the heart of what we do, and we are once again taking a leap forward with the introduction of the MINI Electric, set for worldwide market launch in March 2020. The new MINI Electric is the best of both worlds, giving you the iconic character of MINI with all the benefits of going electric. Following its ground-breaking launch in 1959, MINI established itself as the definitive go to small car and the MINI 3-door Hatch is now the first available with a fully electric powertrain. Emitting zero emissions, the new MINI Electric is the perfect combination of sustainable driving, thrilling driving performance and iconic MINI design. The new MINI Electric is reinventing urban life. Putting the smart into sporty, every inch of this car has been specially developed to improve performance. The perfectly streamlined design balances weight and agility, resulting in optimised aerodynamics. This is head turning efficiency. This is the electric car that gets people talking. Pre-orders are now available, for more information please contact your local MINI Retailer or visit mini.ie

STANDARD EQUIPMENT HIGHLIGHTS.

EXTERIOR:

- LED lights (front and rear)
- Choice of solid or metallic exterior paint colours
- Choice of 16" or 17" alloy wheels
- MINI e-badge
- Unique aerodynamically enhanced front and rear bumpers
- Front grille with unique MINI Electric design and tailgate handle in Vigorous Grey

INTERIOR:

- Double Stripe cloth upholstery in Carbon Black
- Sport leather steering wheel
- Design highlights in Energetic Yellow
- Black Chequered interior surface
- Carbon Black Colour Line

INFOTAINMENT:

- MINI Navigation System with 6.5" display

- MINI Connected

- Real Time Traffic Informat
- Apple CarPlay
 - Remote Services
 - ConnectedDrive Services
 - (including Online Search and We
 - Intelligent emergency calli
 - MINI Teleservices
- e-Drive services (ability to in charging status and locate public

FUNCTIONAL EQUIPMEN

- Fully digital display cockpi (5.5" digital instrument cluster i larger display set behind the ste
- Automatic dual zone air co
- AC and DC charging
- AC home (occasional 3 pin charging (type 2) cables

PERFORMANCE ¹ :
– Max. output: 184 hp / 135 kW
– Max. torque: 270 Nm
– 0–100 km/h: 7.3 seconds
BATTERY ¹ :
– Battery type: Lithium-Ion
– Gross battery content (high voltage): 32.6 kWh
– Battery capacity (high voltage): 93.2 Ah
RANGE AND CONSUMPTION ^{1, 3} :
– WLTP Range: 216 – 234 km
- Electric energy consumption (weighted):

- 16.6 15.2 kWh/100 km
- CO₂ emissions (weighted): 0 g/km

All figures are provisional and not yet confirmed at the time of publishing, for more information please contact your local MINI Retailer. ² Charging time corresponds to an 80% charge. ³ Figures are for comparison purposes and may not reflect real life driving results which depend on a number of factors including the starting charge of the battery, accessories fitted (post registration), variations in weather, driving styles and vehicle load. They were obtained after the battery had been fully charged. The new MINI Electric is a battery electric vehicle requiring mains electricity for charging. The electric range was determined according to a new test (WLTP). Only compare electric range figures with other cars tested to the same technical procedure.

	– Electric parking brake
ion (RTTI)	 Automatic transmission
al an Information (MINI Driving Modes (centre toggle switch to control driving mode settings: Sport, Mid, Green, Green+; allows adaption to different driving situations and ensures a high driving efficiency and the best driving range)
ther Information)	 Two levels of power regeneration
ng (E-call)	(energy recovery toggle which allows the driver to alter the severity of automatic braking when releasing
tiate charging, monitor charging stations)	the throttle by changing the amount of energy being regenerated when coasting)
Г:	 Heat pump (allows excess heat from motor to be utilised for heating cabin space when required, rather than utilising battery power to maximise efficiency)
t ntegrated into a ering wheel)	 Preconditioning (remotely heat or cool the vehicle prior to departure through the MINI Connected app)
nditioning	- Acoustic protection
0	– Cruise control with brake function
plug) and AC public	- Front and rear ISOFIX child seat attachment
	- Rain sensor and automatic headlight activation

CHARGING^{1,2}:

Home charging (AC)		
With occasional home charge cable (3 pin plug)	2.1 kW	12 hours
With Wallbox	7.4 kW	4 hours
Public charging (AC/DC)		
With AC public charging	11 kW	2.5 hours
With DC rapid charger	50 kW	35 minutes

JOHN COOPER WORKS. THE MINI HATCH AND CONVERTIBLE JOHN COOPER WORKS.

What brings out the best in us? Like any competitor in the arena, it's a desire to be better than before. This passion for excellence without equal is something you'll notice every time you get behind the wheel of a MINI John Cooper Works. You'll feel like a champion on every road.



Models shown: MINI Hatch John Cooper Works and MINI Convertible John Cooper Works, both with optional Rebel Green exterior paint, roof (not on Convertible) and mirror caps in red, John Cooper Works bonnet stripes and 18" John Cooper Works Cup Spoke alloy wheels in two-tone. Discover the MINI Hatch John Cooper Works and the MINI Convertible John Cooper Works. Powerful and competitive, the MINI John Cooper Works is a challenger. Performance is paramount and superior style a given. Available as stand-alone offering, meaning they come with their own engine and style, the John Cooper Works models are packed with enhanced standard specification including John Cooper Works features inspired by the Mini racing heyday, giving you all you need for higher output on the road.

Both models come with standard Sport Suspension for optimal road-holding as well as standard John Cooper Works aerodynamic kit. The rumble of the John Cooper Works sport exhaust is an extra treat for your ears - especially in the MINI Convertible John Cooper Works when driving with the top down.

STANDARD EQUIPMENT HIGHLIGHTS.

INTERIOR:

- Anthracite headlining¹

EXTERIOR:

- 17" John Cooper Works Track Spoke alloy wheels in black
- Piano Black Exterior
- Sport Suspension
- John Cooper Works aerodynamic kit
- John Cooper Works sport exhaust
- Performance Braking System
- Red brake callipers with
- John Cooper Works logo
- LED headlights and rear lights
- Rain sensor and automatic headlight activation

ALLOY WHEELS. STANDARD.

17" John Cooper Works

in black

Track Spoke alloy wheels

OPTIONAL.



18" John Cooper Works Cup Spoke alloy wheels in two-tone

John Cooper Works sport seats with Dinamica / leather upholstery in Carbon Black²

1 Not with MINI Convertible John Cooper Works. 2 Seats include lumbar support.

- John Cooper Works sport seats upholstered with Dinamica/leather in Carbon Black
- John Cooper Works sport leather steering
- wheel with multi-function controls
- Piano Black interior surface
- Rubberised stainless steel pedals

- John Cooper Works door sill finishers

FUNCTIONAL EQUIPMENT:

- MINI Driving Modes (centre toggle switch to control driving mode settings: Sport, Mid, Green)
- Cruise control with brake function
- Performance Control
- 6.5" screen
- Bluetooth hands free function with USB audio
- Intelligent emergency calling (E-call)
- Interior lights pack
- MINI Excitement Pack (including MINI logo projection, illuminated door handles and LED mood lighting)

SEATS AND UPHOLSTERIES.

STANDARD.

OPTIONAL.



Sport seats with MINI Yours Lounge leather upholstery in Carbon Black

INTERIOR SURFACES.

STANDARD.



Piano Black interior surface

JOHN COOPER WORKS 306HP. THE NEW MINI CLUBMAN AND COUNTRYMAN JOHN COOPER WORKS 306HP.



Models shown: The new MINI Clubman John Cooper Works 306hp and the new MINI Countryman John Cooper Works 306hp, both with optional Rebel Green exterior paint, roof and mirror caps in red, John Cooper Works sport stripes in red and 19" John Cooper Works Circuit Spoke alloy wheels in two-tone.

The MINI Clubman and MINI Countryman John Cooper Works return with 306hp. The new MINI Clubman John Cooper Works 306hp combines fascinating extremes and sophisticated style. It has 6 doors, it's stylish and a lot of fun to drive. It cuts an imposing figure too, but slips smoothly through the oncoming wind thanks to the standard John Cooper Works aerodynamic kit. Impressive performance, unique design and versatility - it's all here.

The new MINI Countryman John Cooper Works 306hp is the ultimate Sport Activity Vehicle, blending exceptional capability with inspired driving wherever it goes. The standard ALL4 all-wheel-drive provides exciting off-road abilities to go with its powerful forward thrust and extreme traction - just in case you find yourself off paved roads and really want to hit the accelerator.

STANDARD EQUIPMENT HIGHLIGHTS.

EXTERIOR:

- 18" John Cooper Works Grip Spoke alloy wheels in black
- Piano Black Exterior¹
- Sport Suspension
- John Cooper Works aerodynamic kit
- John Cooper Works sport exhaust
- Performance Braking System
- Red brake callipers with John Cooper Works logo
- Darkened LED headlights1
- LED rear lights in new design¹
- LED headlights with cornering lights2
- Rain sensor and automatic headlight activation
- ALL4 all-wheel-drive system
- New rear bumper and diffuser1

18" John Cooper Works

Grip Spoke alloy wheels in black

- Torsen mechanical differential

- John Cooper Works sport seats upholstered with Dinamica/leather in Carbon Black

INTERIOR:

- wheel with multi-function controls
- John Cooper Works Piano Black interior surface²
- Piano Black interior surface1
- Rubberised stainless steel pedals

- Performance Control

- Anthracite headlining

- Interior lights pack

ALLOY WHEELS.		SEATS A UPHOLS
STANDARD.	OPTIONAL.	STANDARI
	ST2	

19" John Cooper Works

in two-ton

Circuit Spoke alloy wheels

John Cooper Works sport seats with Dinamica / leather upholstery in Carbon Black³

58

- John Cooper Works sport leather steering
- John Cooper Works door sill finishers

FUNCTIONAL EQUIPMENT:

- MINI Driving Modes (centre toggle switch to control driving mode settings: Sport, Mid, Green) - Cruise control with brake function

- MINI Excitement Pack (including MINI logo projection, illuminated door handles and LED mood lighting)
- Sport automatic transmission (8-speed, with Launch control)
- Comfort Access System
- Comfort Plus Pack (including rear view camera, folding and auto-dimming exterior mirrors and interior rear view mirror, front and rear Park Distance Control, Parking Assistant, seat heating for driver and front passenger, automatic air conditioning, passenger seat height adjustment, storage compartment pack, floor mats in velour and front centre armrest)
- Navigation Pack (including MINI Navigation system with 6.5" display, RTTI, Apple CarPlay, Remote Services, ConnectedDrive Services and E-call)

AND STERIES.

OPTIONAL.





INTERIOR SURFACES.

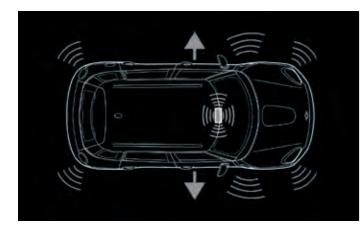
STANDARD.



John Cooper Works Piano Black interior surface

SAFETY RUNS IN THE FAMILY.

You can never be too secure. That's why every MINI is packed with safety features as standard, including Dynamic Stability Control and the latest generation Antilock Braking System.



In the event of an impact accident, doors unlock, interior and hazard

lights turn on and the fuel pump shuts down. When a car can think

for itself in the event of an accident, you know it's pretty brilliant.

INTELLIGENT EMERGENCY CALLING (E-CALL).

If necessary or in an emergency, E-call establishes a connection to emergency and rescue services through a Call Centre. The vehicle's current location is transmitted along with additional data depending on the severity of the accident.

STANDARD SAFETY FEATURES

CRASH-TEST GENIUS.

Intelligent emergency calling (E-call) 3-point seat belts, in all seats, including belt stopper, pyrotechnic belt tightener and belt force limiter in front Airbags for driver and front passenger, 8 airbags as standard; 2 front, 2 side and 4 head airbags Antilock Braking System (ABS) including Cornering Brake Control (CBC)

Autonomous Emergency Braking (AEB) system* including Forward Collision Warning (FCW) and City Collision Mitigation (CCM)

Dynamic Brake Lights

* Only standard on MINI Clubman and MINI Countryman models.

Crash sensor, for airbag deployment and activating hazard warning flashers and interior light, unlocking the doors and activating fuel cut-off

Dynamic Stability Control (DSC), including Automatic Stability Control + Traction (ASC+T), Electronic Brake Force Distribution (EBD), Brake Drying and Hill Assist

Dynamic Traction Control (DTC) with Electronic Differential Lock Control (EDLC)

Fuel pump with automatic cut-off in crash situation

Tyre Pressure Warning System (TPWS), passive monitoring of all 4 wheels with status indicator light



Piano Black Exterior and 18" Multiray Spoke alloy wheels.

GENUINE MINI ACCESSORIES.

Showcase your personality, add a range of Genuine MINI Accessories to enhance the look and feel of your vehicle or create motorsport flair by accessorising your MINI with optional John Cooper Works Accessories. Your local MINI Retailer will have everything on hand for both new cars and retrofitting to your current MINI.

OUR RANGE OF ACCESSORIES INCLUDE:

- Alloy Wheels
- JCW Aerodynamic Components
- Mirror Covers

- Technology and Lighting


- Bonnet. Side and Roof Decals


- Side Scuttles

- Travel Solutions

- 1. Night Jack Mirror Covers
- 2. 17" JCW Multi Spoke 505 in Jet Black

For further information of the MINI Accessories range available to you, contact your local retailer or visit mini.ie





MINI YOURS CUSTOMISED.

The future is here. Take personalisation of your MINI to the next level using the latest technology, including 3D printing and laser lettering. You can design selected components for your MINI, and your designs will then be produced exclusively for you.

To achieve this, we employ innovative production procedures to offer you the individual manufacture of MINI Side Scuttles, Dashboard Trim, Illuminated LED Door Entry Strips and LED Door Projectors.

MINI Yours Customised offers you the chance to make your MINI unique. We've always valued individualisation and creativity, and now there is even more opportunity than ever to design and customise.

- 1. MINI LED Door Projectors Customised*
- 2. MINI LED Door Entry Strips Customised*
- 3. MINI Side Scuttles Customised*
- 4. MINI Dashboard Trim Customised*

You can either fit the MINI Yours Customised products yourself, or have them installed at a MINI Centre. Don't hesitate to contact your local MINI Retailer for more information.

The products are only available and configurable directly via the MINI Yours Customised web-shop, for more information please visit yours-customised.mini

MINI Yours Customised is not specific to MINI Ireland; this unique product offering is available to customers throughout the world and the web-shop is a global site used worldwide.

If you have any questions, please contact the Customer Centre: E-mail: yours-customised@mini.com Telephone: +49 89 125 016 141



* Some features are only available on selected models or may require retrofitting your MINI, please speak to your MINI Retailer for more details.









TECHNICAL DATA.

MINI 3-DOOR HATCH.

MODEL	MINI 3-DOOR HATCH ONE	MINI 3-DOOR HATCH COOPER	MINI 3-DOOR HATCH COOPER S	MINI 60 YEARS EDITION	MINI HATCH JOHN COOPER WORKS	MINI ELECTRIC
Regulated emissions standard	EU6	EU6	EU6	EU6	EU6	EU6
Capacity (cc)	1499	1499	1998	1998	1998	n/a ⁺
Power output (hp/kW)	102 / 75	136 / 100	192 / 141	192 / 141	231 / 170	184 / 135
Torque (Nm/rpm)	190 / 1380-3600	220 / 1480-4100	280 / 1350-4600	280 / 1350-4600	320 / 1450-4800	270 / n/a ⁺
0-100 km/h (secs)	10.3 [10.3]	8.0 [8.0]	6.8 [6.7]	[6.7]	6.3 [6.1]	[7.3]
Top speed (km/h)	193 [193]	210 [210]	235 [235]	[235]	246 [246]	[150]
Fuel consumption and CO ₂ emissis Fuel consumption – combined (1/100km) CO ₂ emissions (g/km)	00 ns <u>6.2-5.7 [6.3-5.9]</u> <u>123-114 [116-109]</u>	6.4-5.8 [6.5-5.8]	7.0-6.5 [6.8-6.3]	[6.4]	7.3-7.0 [7.3-6.9]	n/a ⁺
Dimensions				[]		[-]
Length ¹ (mm)	3821	3821	3850	3850	3874	3845
Width incl. door mirrors (mm)	1932	1932	1932	1932	1932	1932
Vehicle height (mm)	1414	1414	1414	1414	1414	1432
Fuel tank capacity (litres)	40	40	40	40	40	n/a ⁺
Luggage capacity ² (litres)	211-731	211-731	211-731	211-731	211-731	211-731

* Figures are for comparison purposes and may not reflect real life driving results which depend on a number of factors including the accessories fitted (post registration), variations in weather, driving styles and vehicle load. All figures were determined according to a new test (WLTP). The CO, figures were translated back to the outgoing test (NEDC) and will be used to calculate vehicle tax on first registration. Only compare fuel consumption and CO, figures with other cars tested to the same technical procedure. Figures vary within the range depending on the style selected and the optional equipment fitted.

All figures for the new MINI Electric are provisional and not yet confirmed at the time of publishing, for more information please contact your local MINI Retailer.

 $^{\scriptscriptstyle \dagger}$ The new MINI Electric is a battery electric vehicle requiring mains electricity for charging.

 $^{\rm 1}$ Sport models are slightly longer due to the John Cooper Works aerodynamic kit fitted as part of the standard equipment.

 $^{\rm 2}$ Luggage capacity varies depending on whether the rear seats are up or folded down.

All figures relate to vehicles with 6-speed manual transmission. Figures in [] relate to vehicles with automatic transmission.

MODEL	MINI 5-DOOR HATCH ONE	MINI 5-DOOR HATCH COOPER	MINI 5-DOOR HATCH COOPER S
Regulated emissions standard	EU6	EU6	EU6
Capacity (cc)	1499	1499	1998
Power output (hp/kW)	102 / 75	136 / 100	192 / 141
Torque (Nm/rpm)	190 / 1380-3600	220 / 1480-4100	280 / 1350-4600
0-100 km/h (secs)	10.6 [10.6]	8.3 [8.3]	6.9 [6.8]
Top speed (km/h)	193 [193]	210 [210]	235 [235]
Fuel consumption – combined (l/100km) CO ₂ emissions (g/km) Dimensions	6.3-5.8 [6.4-5.9] 124-115 [119-112]	6.5-5.9 [6.5-5.9] 122-115 [119-112]	7.1-6.6 [6.9-6.3]
Length ¹ (mm)	3982	3982	4005
Width incl. door mirrors (mm)	1932	1932	1932
Vehicle height (mm)	1425	1425	1425
Fuel tank capacity (litres)	40	40	40
Luggage capacity ² (litres)	278-941	278-941	278-941

* Figures are for comparison purposes and may not reflect real life driving results which depend on a number of factors including the accessories fitted (post registration), variations in weather, driving styles and vehicle load. All figures were determined according to a new test (WLTP). The CO₂ figures were translated back to the outgoing test (NEDC) and will be used to calculate vehicle tax on first registration. Only compare fuel consumption and CO₂ figures with other cars tested to the same technical procedure. Figures vary within the range depending on the style selected and the optional equipment fitted.

¹ Sport models are slightly longer due to the John Cooper Works aerodynamic kit fitted as part of the standard equipment.
² Luggage capacity varies depending on whether the rear seats are up or folded down.

All figures relate to vehicles with 6-speed manual transmission. Figures in [] relate to vehicles with automatic transmission.

TECHNICAL DATA.

MINI CONVERTIBLE.

MODEL	MINI CONVERTIBLE COOPER	MINI CONVERTIBLE COOPER S	MINI CONVERTIBLE JOHN COOPER WORKS
Regulated emissions standard	EU6	EU6	EU6
Capacity (cc)	1499	1998	1998
Power output (hp/kW)	136 / 100	192 / 141	231 / 170
Torque (Nm/rpm)	220 / 1480-4100	280 / 1350-4600	320 / 1450-4800
0-100 km/h (secs)	8.8 [8.7]	7.2 [7.1]	6.6 [6.5]
Top speed (km/h)	206 [205]	230 [230]	242 [240]
Fuel consumption and CO2 emissions* Fuel consumption – combined (l/100km) CO2 emissions (g/km)	6.8-6.2 [6.8-6.3] 128-121 [123-116]	7.2-6.8 [7.0-6.5]	7.6-7.2 [7.5-7.2] 166-161 [146-142]
Dimensions			
Length ¹ (mm)	3821	3850	3874
Width incl. door mirrors (mm)	1932	1932	1932
Vehicle height (mm)	1415	1415	1415
Fuel tank capacity (litres)	40	40	40
Luggage capacity ² (litres)	160-215	160-215	160-215

THE NEW MINI CLUBMAN.

MODEL	MINI CLUBMAN COOPER	MINI CLUBMAN COOPER D	MINI CLUBMAN COOPER S	MINI CLUBMAN JOHN COOPER WORKS 306HP
Regulated emissions standard	EU6	EU6	EU6	EU6
Capacity (cc)	1499	1995	1998	1998
Power output (hp/kW)	136 / 100	150 / 110	192 / 141	306 / 225
Torque (Nm/rpm)	220 / 1480-4100	350 / 1750-2500	280 / 1350-4600	450 / 1750-4500
0-100 km/h (secs)	9.2 [9.2]	8.9 [8.6]	7.3 [7.2]	[4.9]
Top speed (km/h)	205 [205]	212 [212]	228 [228]	[250]
Fuel consumption and CO2 emissions' Fuel consumption - combined (l/100km) CO2 emissions (g/km) Dimensions	6.9-6.4 [7.1-6.6] 129-127 [122-120]	5.4-5.0 [5.6-5.2] 114-113 [113-111]	7.4-7.0 [7.2-6.7] 147-145 [127-125]	[8.6-8.1]
Length ¹ (mm)	4266	4266	4266	4266
Width incl. door mirrors (mm)	2018	2018	2018	2018
Vehicle height (mm)	1441	1441	1441	1441
Fuel tank capacity (litres)	48	48	48	48
Luggage capacity ² (litres)	360-1250	360-1250	360-1250	360-1250

MODEL	MINI CLUBMAN COOPER	MINI CLUBMAN COOPER D	MINI CLUBMAN COOPER S	MINI CLUBMAN JOHN COOPER WORKS 306HP
Regulated emissions standard	EU6	EU6	EU6	EU6
Capacity (cc)	1499	1995	1998	1998
Power output (hp/kW)	136 / 100	150 / 110	192 / 141	306 / 225
Torque (Nm/rpm)	220 / 1480-4100	350 / 1750-2500	280 / 1350-4600	450 / 1750-4500
0-100 km/h (secs)	9.2 [9.2]	8.9 [8.6]	7.3 [7.2]	[4.9]
Top speed (km/h)	205 [205]	212 [212]	228 [228]	[250]
Fuel consumption and CO2 emissions* Fuel consumption – combined (l/100km) CO2 emissions (g/km)	6.9-6.4 [7.1-6.6] 129-127 [122-120]	5.4-5.0 [5.6-5.2] 114-113 [113-111]	7.4-7.0 [7.2-6.7]	[8.6-8.1]
Dimensions				
Length ¹ (mm)	4266	4266	4266	4266
Width incl. door mirrors (mm)	2018	2018	2018	2018
Vehicle height (mm)	1441	1441	1441	1441
Fuel tank capacity (litres)	48	48	48	48
Luggage capacity ² (litres)	360-1250	360-1250	360-1250	360-1250

MODEL	MINI CLUBMAN COOPER	MINI CLUBMAN COOPER D	MINI CLUBMAN COOPER S	MINI CLUBMAN JOHN COOPER WORKS 306HP
Regulated emissions standard	EU6	EU6	EU6	EU6
Capacity (cc)	1499	1995	1998	1998
Power output (hp/kW)	136 / 100	150 / 110	192 / 141	306 / 225
Torque (Nm/rpm)	220 / 1480-4100	350 / 1750-2500	280 / 1350-4600	450 / 1750-4500
0-100 km/h (secs)	9.2 [9.2]	8.9 [8.6]	7.3 [7.2]	[4.9]
Top speed (km/h)	205 [205]	212 [212]	228 [228]	[250]
Fuel consumption and CO ₂ emissions' Fuel consumption - combined (l/100km) CO ₂ emissions (g/km) Dimensions	6.9-6.4 [7.1-6.6] 129-127 [122-120]	5.4-5.0 [5.6-5.2]	7.4-7.0 [7.2-6.7]	[8.6-8.1]
Length ¹ (mm)	4266	4266	4266	4266
Width incl. door mirrors (mm)	2018	2018	2018	2018
Vehicle height (mm)	1441	1441	1441	1441
Fuel tank capacity (litres)	48	48	48	48
Luggage capacity ² (litres)	360-1250	360-1250	360-1250	360-1250

* Figures are for comparison purposes and may not reflect real life driving results which depend on a number of factors including the accessories fitted (post registration), variations in weather, driving styles and vehicle load. All figures were determined according to a new test (WLTP). The CO₂ figures were translated back to the outgoing test (NEDC) and will be used to calculate vehicle tax on first registration. Only compare fuel consumption and CO2 figures with other cars tested to the same technical procedure. Figures vary within the range depending on the style selected and the optional equipment fitted.

¹ Sport models are slightly longer due to the John Cooper Works aerodynamic kit fitted as part of the standard equipment. ² Luggage capacity varies depending on whether the roof is up or down.

All figures relate to vehicles with 6-speed manual transmission. Figures in [] relate to vehicles with automatic transmission.

* Figures are for comparison purposes and may not reflect real life driving results which depend on a number of factors including the accessories fitted (post registration), variations in weather, driving styles and vehicle load. All figures were determined according to a new test (WLTP). The CO₂ figures were translated back to the outgoing test (NEDC) and will be used to calculate vehicle tax on first registration. Only compare fuel consumption and CO2 figures with other cars tested to the same technical procedure. Figures vary within the range depending on the style selected and the optional equipment fitted.

¹ Sport models are slightly longer due to the John Cooper Works aerodynamic kit fitted as part of the standard equipment. ² Luggage capacity varies depending on whether the rear seats are up or folded down.

All figures relate to vehicles with 6-speed manual transmission. Figures in [] relate to vehicles with automatic transmission.

TECHNICAL DATA.

MINI COUNTRYMAN.

MODEL	MINI COUNTRYMAN COOPER	MINI COUNTRYMAN COOPER ALL4	MINI COUNTRYMAN COOPER D	MINI COUNTRYMAN COOPER D ALL4	MINI COUNTRYMAN COOPER S	MINI COUNTRYMAN COOPER S ALL4	MINI COUNTRYMAN PLUG-IN HYBRID	MINI COUNTRYMAN JOHN COOPER WORKS 306HP
Regulated emissions standard	EU6	EU6	EU6	EU6	EU6	EU6	EU6	EU6
Capacity (cc)	1499	1499	1995	1995	1998	1998	1499	1998
Power output (hp/kW)	136 / 100	136 / 100	150 / 110	150 / 110	192 / 141	192 / 141	136 / 100	306 / 225
Torque (Nm/rpm)	220 / 1480-4100	220 / 1480-4100	350 / 1750-2500	350 / 1750-2500	280 / 1350-4600	280 / 1350-4600	220 / 1300-4300	450 / 1750-4500
0-100 km/h (secs)	9.7 [9.7]	10.0 [9.8]	9.1 [9.1]	9.0 [9.0]	7.6 [7.5]	[7.2]	[6.8]	[5.1]
Top speed (km/h)	200 [200]	197 [197]	208 [208]	205 [205]	225 [225]	[222]	[198]	[250]
Fuel consumption an Fuel consumption – combined (l/100km) CO ₂ emissions (g/km)	7.2-6.6 [7.3-6.8] 131-128	7.7-7.2 [7.8-7.3] 144-141	5.5-5.0 [5.7-5.2] 114-111	6.0-5.6 [6.0-5.6] 131-129	7.4-7.0 [7.4-7.0] 146-143	[8.0-7.6]	[2.0-1.8] ⁺ [45-43] ⁺	[8.8-8.2]
Dimensions	[124-122]	[138-135]	[115-113]	[126-123]	[133-130]		L · · · J	
Length ¹ (mm)	4299	4299	4299	4299	4299	4299	4299	4299
Width incl. door mirrors (mm)	2005	2005	2005	2005	2005	2005	2005	2005
Vehicle height (mm)	1557	1557	1557	1557	1557	1557	1559	1557
Fuel tank capacity (litres)	51	51	51	51	51	51	36	51
Luggage capacity ² (litres)	450-1390	450-1390	450-1390	450-1390	450-1390	450-1390	405-1275	450-1390

N (TNT

ATAIT

* Figures are for comparison purposes and may not reflect real life driving results which depend on a number of factors including the starting charge of the battery, accessories fitted (post registration), variations in weather, driving styles and vehicle load. All figures were determined according to a new test (WLTP). The CO₂ figures were translated back to the outgoing test (NEDC) and will be used to calculate vehicle tax on first registration. Only compare fuel consumption and CO₂ figures with other cars tested to the same technical procedure. Figures vary within the range depending on the style selected and the optional equipment fitted.

⁺ Figures were obtained using a combination of battery power and fuel. The MINI Countryman Plug-in Hybrid is a plug-in hybrid vehicle requiring mains electricity for charging. Fuel consumption figures shown correspond to weighted combined figures.


 $^{\rm 1}$ Sport models are slightly longer due to the John Cooper Works aerodynamic kit fitted as part of the standard equipment.

 $^{\rm 2}$ Luggage capacity varies depending on whether the rear seats are up or folded down.

All figures relate to vehicles with 6-speed manual transmission. Figures in [] relate to vehicles with automatic transmission.



68



mini.com





The models shown on this brochure feature both standard and optional equipment. For more information, please contact your local MINI Centre. Subject to changes in design and equipment. Technical data shown is correct at the time of publishing and may alter periodically subject to product changes. Information valid for vehicles from July 2019 production. Published in August 2019.